





Vertical Machining Center





(http://www.welegroup.com)

EADQUARTERS:

No.458, Shinsing Rd., Hukou Town, Hsin-Chu County 303, Taiwan TEL: +886-3-696-0360 (rep.) FAX: +886-3-696-0370

TAICHUNG BRANCH:

No.600, Sec. 4, Sanfeng Rd., Houli Dist., Taichung City 421, Taiwan TEL: +886-4-2558-0762 FAX: +886-4-2558-2334

WELE MECHATRONIC (SU-ZHOU) CO., LTD.

No. 16, Fuhua Rd., Changshu Economic Development Zone, Changshu City, Jiangsu Province, China 215513 TEL: +86-512-5229-7868 FAX: +86-512-5229-7866 SALES: 150-5141-3969,150-5141-3981







AA1890 AA2090 AA2590 AA 80 Series AQ 50 Series AQ 65 Series **UG Series UA Series** AA 65 Series AA 90 Series **RB Series** SB Series LB Series MB Series **HB Series UB Series** MG Series

Contents

The Precision vertical machinin center	g 2
Equipment Strong machine base The full equipment	3-4
Guides, drives, spindles Guides and drives Spindles	5-6
User-friendly down to the last detail Ergonomic design Easy-clean	7
High Efficiency Cutting Perform	ance 8
Strictly quality assurance	9-10
Dimensions	11-12
Specifications Specifications Standard and optional accessories	13-14


AA 90 series

The machine series developed for the demanding, high performance ultra heavy cutting tools. Fitted with generously sized sliding guides and equipped with a mechanical, two speeds geared head as standard which is directly coupled to the precision spindle.

<u>A</u>2090

AA2590





Vertical cutting to WELE standard

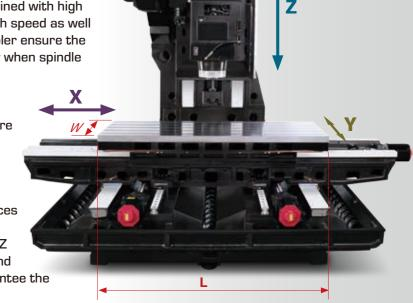
Powerful digital servo feed drives - coupled with pre-tension ball screws - provide superior dynamic and precision. Active and effective protection for the guides from chip and dirt comes from the slidealong telescopic guard rails.

The two speeds mechanical geared head, combined with high performance AC main drive motor, provides high speed as well as powerful torque. Additional to this, an oil cooler ensure the machining center also keep its thermal stability when spindle running constantly.

Three Y direction screw type conveyors and a X direction caterpillar type conveyor have been incorporated into the working envelope to ensure that the chip is efficiently discharged from the machine.


A central lubrication system which does the lubricant on all guideways and ball screws according to the timing and stroke, which reduces the requiring maintain work to a minimum.

The positions of the three sliding axes X, Y and Z are aligned at the factory using scraping skill and laser interferometer measurement. This guarantee the ultraprecision even with interpolated axes.



		AA1890	AA2090	AA2590
Strokes				
X travel (left & right)	mm(in)	1800(70.9)	2000(78.7)	2500(98.4)
Y travel (in & out)	mm(in)		900(35.4)	
Z treval (up & down)	mm(in)		900(35.4)	

Table dimensions						
L	mm(in)	1850(72.8)	2150(84.6)	2650(104.3)		
W	mm(in)					
Table load capacity	kg(lb)	2000(4400) 3000(6600)				





....



Strong machine base for perfect job results

With its swift-action twin gripper arm and storage magazine for up to 40 tools, the tool changer adds to the further automation of the machine.

The machine have large, tempered, precision flatversion Turcite B laminated guideways on every machine axis. The surface is hand scraped using master plates of 1200mm square with 3 micrometer flatness.

As a result, this series offers the ideal damping features, making it especially suitable for heavy chip removal.

The machine base, column, cross slide and spindle head are made of high quality Meehanite casting. The components are annealed and artificially aged to ensure the highest possible precision.

The full equipment

The basic configuration includes every vital component required for demanding machining.

Details:

- Electronic handwheel with axis selector.
- Precision spindle with directly coupled drive motor
- Integrated spindle oil cooler, temperature controlled via sensors
- Automatic tool change with swing arm; 30 or 40 tool pockets with directional logic.
- \bullet Digitally controller AC servo motors with encoder in the X, Y and Z axis.





High performance chip discharge using Y direction screw type conveyors and X direction caterpillar type conveyor.

- Central lubrication system for all guideways and ball screws
- Coolant unit for exterior cooling
- Chip flush system and 3 * Y direction screw type conveyors in the working envelope.
- Interior Form A coolant through spindle supply, pump capacity of 20 bar as option.
- Caterpillar type chip conveyor to discharge chip from the machine
- Air blast during tool change
- Air nozzle for dry machining
- Cooling water gun and air gun for cleaning operations in the working area.
- Roof enclosure splash guarding
- Preparation of electrical equipment for 4th axis connectivity
- Working lights
- Signal lamp indicating machine status.
- Alignment element for setting up and aligning the machine
- Transformer

Machine base

Saddle

1 3 4 2

0.5594 L

Machine Bed (four guideways)

Fig.: Machine base AA2090

AA1890 AA2090 AA2590 AA 65 Series AA 80 Series AA 90 Series AQ 50 Series AQ 65 Series UG Series UA Series

RB Series SB Series LB Series MB Series UB Series UB Series MG Series

Guides and drives

The machines come with double nuts, pre-tension ball screws in all 3 axes. Every drive motor is directly coupled to the ball screws and incorporates an integrated feedback system. Especially, the AA 90 series machines are with twin servo motor on Y axis for supplying the high machining performance.

A variety of precision spindles are available for the core of the machine.

The version supplying BT50 taper is equipped with an upstream, directly coupled, two speed mechanical geared head for speed up to 6000rpm.

A two speed geared head running at 8000rpm is also available for the spindle taper BT#40.

Additional versions incorporating direct drive precision spindles with up to 15000 rpm can also be provided for high speed machining operations.





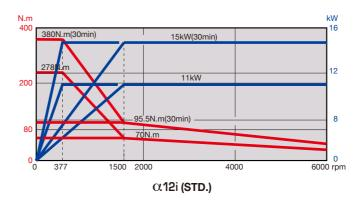


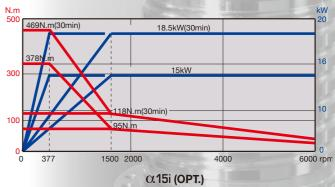
Hand scraped contact areas, minimal axis protection with maximum stroke.

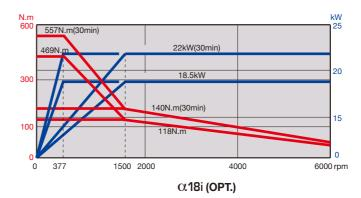


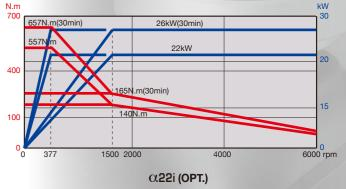
To ensure the machines successfully master heavy-duty or combined rough machining/finish jobs, this version has been fitted with two speed mechanical geared head.

If small tools are also using frequently, the machine can also be supplied with direct drive for higher maximum speed.









AA1890 AA2090 AA2590 AA 65 Series AA 80 Series AA 90 Series AQ 50 Series AQ 65 Series **UG Series UA Series** RB Series SB Series LB Series MB Series **UB Series** MG Series **HB Series**

User-friendly down to the last detail





Ergonomic design

The layout and design of the control panel as well as access to the working envelope have been defined by machine operators with experience in the field. In additional to the swivel/rotating control panel with angled keyboard, especially wide opening working envelope door have been reduced to an absolute minimum. Even with very large workpiece, over head crane loads can be easily swung over to the middle of the table.

Easy clean

To clean the interior and working envelope, the machine comes equipped with a front access purge spray gun and air blast located at the left and right, both of which are within easy reach.



High Efficiency Cutting Performance

Gear driven spindle BT50 / 6000 rpm with 22/25 kW spindle motor (OPT) Material : S45C

Face milling	ø125x8t
Spindle speed (S)	380 rpm
Cutting velocity (Vc)	119 m/min
Cutting width (ae)	100 mm
Cutting depth (ap)	6.0 mm
Cutting feedrate (Vf)	1000 mm/min
Cutting feedrate per tip (fz)	0.5 mm/tooth
Cutting capacity (MRR)	900 cc/min
Cutting capacity per kW (MRR/kW)	36 cc/min · kW



End milling ø40x4t	Side milling
Spindle speed (S)	1590 rpm
Cutting velocity (Vc)	195 m/min
Cutting width (ae)	20 mm
Cutting depth (ap)	32 mm
Cutting feedrate (Vf)	509 mm/min
Cutting feedrate per tip (fz)	0.16 mm/tooth
Cutting capacity (MRR)	326 cc/min



Drilling ø33	Use 20 bar CTS (Opt)
Spindle speed (S)	2000 rpm
Cutting velocity (Vc)	207 m/min
Cutting feedrate (Vf)	250 mm/min
Cutting feedrate per tip (fz)	0.125 mm/rev
Cutting capacity (MRR)	214 cc/min



Rigid tapping	M30xP3.5	M4xP0.7
Spindle speed (S)	180 rpm	2000 rpm
Cutting feedrate (Vf)	630 mm/min	1400 mm/min



AA1890 AA2090 AA2590 AA 65 Series AA 80 Series AA 90 Series AQ 50 Series AQ 65 Series **UG Series UA Series RB Series** SB Series LB Series MB Series **HB Series UB Series** MG Series

Strictly quality assurance



Strictly manufacturing and assembling in precision and control every detail as Japanese standard

Pursue quality, approaching makes excessive demands

US Moore Artisan spirit - Holds the breath with rapt attention to finish all detail.





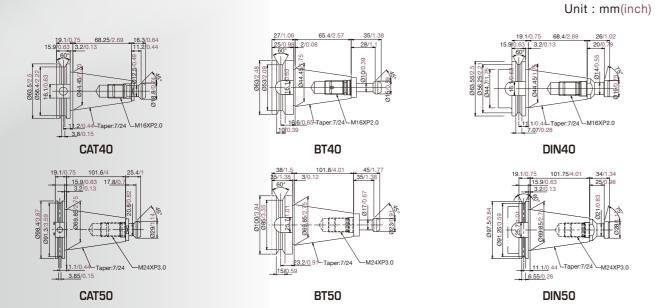






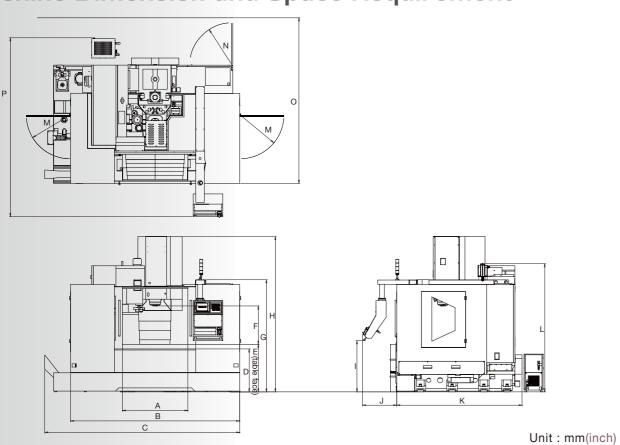
AA2090 AA2590 AA 65 Series AA 80 Series AA 90 Series AQ 50 Series AQ 65 Series **UG Series UA Series** RB Series SB Series LB Series MB Series **HB Series UB Series** MG Series

Tool Shank and Pull Stud Dimension



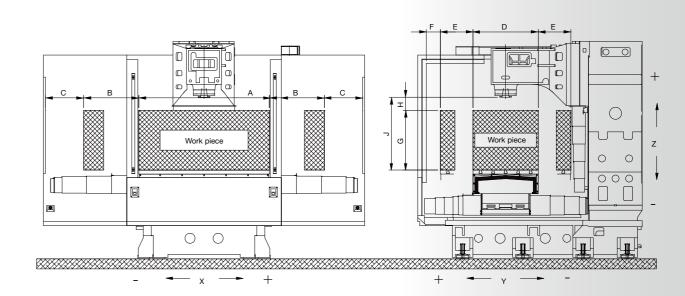
AA1890

Machine Dimension and Space Requirement



	А	В	С	D	Е	F	G	Н	1	J	К	L	М	N	0	Р
AA1890	2170															
AA2090	(85.4)	(208.7)	(216.5)				2700							650	3900	3300
AA2590	2670 (105.1)	6000 (236.2)		, ,	(42.9)	(43.3)	(106.3)	(142.5)	(41.3)	(24.4)	(129.9)	(126.4)	(38.3)	(25.6)	(153.5)	(129.9)

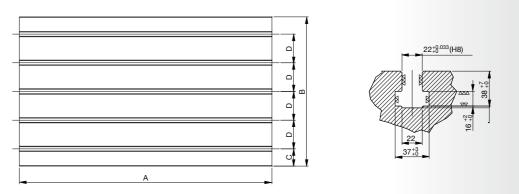
Inside of Working Area Dimensions



Unit: mm(inch)

	Α	В	С	D	Е	F	G	Н	J
AA1890	1950(76.8)	900 (35.4)	645(25.4)						
AA2090	2150(84.6)	1000 (39.4)	545(21.5)	900(35.4)	450(17.7)	300(11.8)	895(35.2)	205(8.1)	200~1100 (7.9~39.4)
AA2590	2650(104.3)	1250(49.2)	395(15.6)						(

Table Dimensions



Unit: mm(inch)

	А	В	С	D
AA1890	1950(76.8)	900(35.4)	100(3.9)	175(6.9)
AA2090	2150(84.6)	900(35.4)	100(3.9)	175(6.9)
AA2590	2650(104.3)	900(35.4)	100(3.9)	175(6.9)

Technical specifications

Specification/Model	Unit	AA1890	AA2090	AA2590		
Travel						
X travel (left & right)	mm(in)	1,800(70.9)	2000(78.7)	2500(98.4)		
Y travel (in & out)	mm(in)		900(35.4)			
Z travel (up & down)	mm(in)		900(35.4)			
Distance from spindle nose to table top	mm(in)		200-1100(7.9-43.3)			
Table						
Table size (X direction)	mm(in)	1950(76.8)	2150(84.6)	2650(104.3)		
Table size (Y direction)	mm(in)		900(35.4)			
Table load capacity	kg(lb)	2,000(4,400)	2,200(4,840)	3000(6600)		
Spindle						
Spindle speed	rpm		Gear driven/6000			
Spindle motor (cont./30 min. rating)	kW(HP)		11/15(15/20)			
Spindle taper			BT#50			
Feedrate						
Rapid traverse rate (X axis)	mm(in)/min		18,000(708.7)			
Rapid traverse rate (Y axis)	mm(in)/min	18,000(708.7)				
Rapid traverse rate (Z axis)	mm(in)/min	15,000(590.6)				
Cutting feedrate	mm(in)/min		1-10,000(393.7)			
Tool magazine						
Tool magazine capacity	pcs		24			
Max. tool diameter / adjacent pocket empty	mm(in)		110/200(4.3/7.9)			
Max. tool length	mm(in)		300(11.8)			
Max. tool weight	kg(lb)		15(33)			
Accuracy						
Positioning accuracy (VDI/DGQ 3441)	mm(in)		P 0.020(0.0008)			
Repeatability accuracy (VDI/DGQ 3441)	mm(in)	Ps 0.010(0.0004)				
Space requirement & weight						
Machine length	mm(in)	5300(208.7) 6000(236				
Machine width	mm(in)		3300(129.9)			
Machine height	mm(in)		3620(142.5)			
Machine weight	kg(lb)	20000(44000)	21000(46200)	23000(50600)		

^{**}Product specifications and accessories are subject to change without notice.

Standard and optional accessories

			dard 🔘 : Opt
Specification / Model	AA1890	AA2090	AA2590
3T40 spindle taper	0	0	0
3T50 spindle taper	•	•	
DIN50 spindle taper	0	0	0
CAT50 spindle taper	0	0	0
6,000 rpm belted spindle (BT#50)	0	0	0
5,000 rpm geared spindle (BT#50)	•	•	•
3,000 rpm belted spindle (BT#40)	0	0	0
3,000 rpm geared spindle (BT#40)	0	0	0
3,000 rpm direct driven spindle (20/25HP) BBT50	0	0	0
10,000 rpm direct driven spindle (20/25HP) BBT50	0	0	0
12,000 rpm direct driven spindle (20/25HP) BBT40	0	0	0
15,000 rpm direct driven spindle (20/25HP) BBT40	0	0	0
Column raise up for 200mm	0	0	0
Spindle & gearbox temperature control system	•	•	•
Centralized automatic lubricating system	•	•	•
Roof enclosure guarding system	•	•	
Flood Coolant system (Pump & tank)	•	•	
Recycling lubricating oil collector for 3 axes	•	•	
Chip auger		•	
Caterpillar type conveyor and bucket	0	0	0
24 capacity of arm type tool magazine (Tool holder #50)	•	•	
30 capacity of arm type tool magazine (Tool holder #40,#50)	0	0	0
40 capacity of arm type tool magazine (Tool holder #40,#50)	0	0	0
Rigid tapping	•	•	
Switch for manual tool clamping			
Remote handwheel control			
Nork light			
Operation cycle finish and alarm lights			
RS232 interface			
Spray hose for chip wash down		•	
Foundation bolt kit	•		
Machine manuals			
inear scale feedback system for 3 axes	0	0	0
Coolant through the tool adapter	0	0	0
Coolant through the spindle (Form A) with 520 liter high tank	0	0	0
Automatic tool length measurement (Renishaw or Blum)	0	0	0
Automatic workpiece measuring system (Renishaw or Blum)	0	0	0
CNC rotary table	0	0	0
4th axis interface prepared	0	0	0
FANUC 0iMD controller			
FANUC 31iMB controller	0	0	0
Heidenhain iTNC 530 controller	0	0	0

^{**}Product specifications and accessories are subject to change without notice.